# **FAST FACTS** ABOUT UMASS BOSTON

## **FALL 2023**

Fast Facts Fall 2023 reports the most commonly requested statistics about UMass Boston enrollment, degrees, and faculty.

Top 5 Bachelor's Degrees Awarded, 2022-2023



2511. Psychology



**206**2. Biology



**186**3. Nursing



4. Exercise and Health Science



1465. Accelerated Nursing

Top 5 Master's Degrees Awarded, 2022-2023



**142**1. MBA



892. Education



**45**3. Nursing



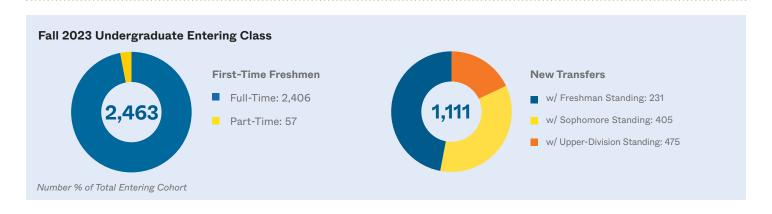
45

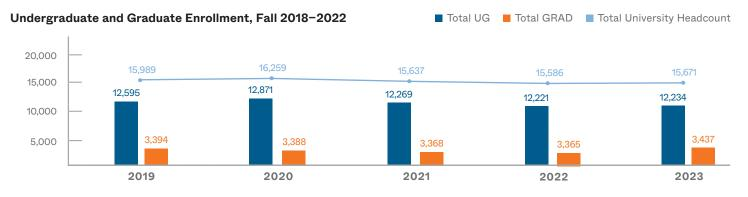
4. Mental Health Counseling



27

5. School Counseling





Degrees Awarded, 2022-2023

3,501

Total Degrees Awarded 6

Undergraduate Certificates **132** 

Graduate Certificates 18

CAGS

2,389

Bachelor's Degrees 858

Master's Degrees 98
Doctoral
Degrees



#### Instructional Faculty, Fall 2023

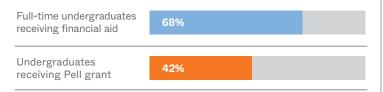
	Female	Male	Total HC
Full-time Tenured	170	190	360
Full-time Tenure-Track	58	49	107
Part-time Tenure/Tenure-Track	6	2	8
TOTAL: TENURE/TENURE-TRACK FACULTY	234	241	475
Full-time Not Tenure-Track	138	104	242
Part-time Not Tenure-Track	288	144	432
TOTAL: NOT TENURE-TRACK	426	248	674
TOTAL: INSTRUCTIONAL FACULTY	660	489	1,149

#### Enrollment Headcount by College, Fall 2023\*

	Undergraduate	Graduate
College of Liberal Arts	3,910	661
College of Science and Mathematics	3,725	389
College of Management	1,822	845
College of Education and Human Development	426	958
Donna M. and Robert J. Manning College of Nursing and Health Sciences	1,587	345
The School for the Environment (New Fall 2013)	240	73
Total	11,710	3,271

\*Excludes non-degree; includes Honors College

#### Financial Aid, 2022-2023



This report presents only the frequently asked data summary.

To access all extensive data tables, please visit umb.edu/oirap/facts.

#### **Enrollment by Gender, Fall 2023**

	Undergra	aduate	ate Graduate		Total	
Female	6,916	57%	2,155	63%	9,071	58%
Male	5,306	43%	1,265	37%	6,571	42%
Unknown	12	0%	17	0%	29	0%
Total	12,234		3,437		15,671	

#### Tuition and Fees per Semester, Fall 2023

	Full-T	ime	Part-Time*		
	Undergrad.	Grad.***	Undergrad.	Grad.	
Resident Fees**	\$295	\$227	\$148	\$151	
Resident Tuition	\$7,639	\$7,444	\$3,820	\$4,963	
Total Resident Costs	\$7,934	\$7,671	\$3,968	\$5,114	
Non-Res. Fees**	\$295	\$227	\$148	\$151	
Non-Res. Tuition	\$18,748	\$14,530	\$9,374	\$9,687	
Total Non-Resident Costs	\$19,043	\$14,757	\$9,522	\$9,838	

\*Based on 6 credits per semester, on tuition and fees per credit basis \*\*Excluding one-time fees \*\*\*Graduate full-time status based on 9 credits per semester

## **Enrollment by Ethnicity, Fall 2023**

	Undergraduate		Graduate		Total	
Black/ African American	1,965	18%	286	12%	2,251	17%
Cape Verdean	172	2%	13	1%	185	1%
Hispanic of any race	2,356	22%	280	12%	2,636	20%
Asian	1,935	18%	223	9%	2,158	17%
American Indian/ Alaskan Native	12	< 1%	2	< 1%	14	< 1%
Hawaiian/ Pacific Islander	6	<1%	2	<1%	8	<1%
Two or more races	487	5%	77	3%	564	4%
Minority Subtotal	6,933	65%	883	37%	7,816	60%
White	3,696	35%	1,534	63%	5,230	40%
International (Non-Resident Alien)	844		888		1,732	
Did Not Report	761		132		893	
Total	12,234		3,437		15,671	

UMass Boston, with 15,671 enrolled undergraduate and graduate students in fall 2023, is nationally recognized as a model of excellence for urban public universities. The university's 7 colleges and schools offer 68 undergraduate programs and 140 graduate programs (including master's and doctorate programs). The Honors College serves 511 students who thrive on intellectual challenge. Enriched courses probe more deeply into theory or venture further into application.

UMass Boston's diverse student body provides a global context for student learning. Its location in a major U.S. city provides connections to employers in industries such as finance, health care, technology, service, and education. Students are offered many opportunities to gain valuable in-school experience via internships, clinical, and other career-related placements. For more information, please visit **umb.edu/about/facts--figures/**.

## Office of Institutional Research, Assessment, and Planning (OIRAP)

OIRAP is responsible for reporting student, admissions, course, faculty, staff, and academic program data to state and federal agencies, and to UMass Boston faculty, students, and administrators. We also conduct surveys and complete special analyses and reports.